## RANGE COMPOSITION

The range consists of 5 models, offering the possibility to wash plates, trays, cutlery, glasses and cups and have a capacity of 1200 plates per hour (67 baskets/hour): 504241 - single skin hood & 4 cycles 504242 - single skin hood & 4 cycles, 60 Hz 504243 - insulated hood & 4 cycles 504238 - insulated hood, detergent dispenser & 4 cycles 504240 - insulated automatic hood & 4 cycles



# **TOP VERSION**

## FUNCTIONAL AND CONSTRUCTION FEATURES

 ◆ All models are ACTIVE and feature the Guaranteed Rinse System. The rinsing is always at a temperature of 84°C throughout the rinse cycle thus guaranteeing rinse quality of the tableware in line with current international standards. The atmospheric boiler guarantees a high constant rinse temperature independent from the network water pressure (with a minimum of 0.5 bar).
◆ 4 second (variable) pause after washing

and before rinsing ensures that no drops of unclean water will fall on the clean items at the end of the rinsing cycle.

◆ 4 different dishwashing cycles: glass and lightly soiled items (1st cycle of 54 seconds), standard soiled items (2nd cycle of 90 seconds), heavy soiled items (3rd cycle of 150 seconds) and the continuous program.

• Simple control panel with digital thermometers, indicationg both wash & rinse temperatures.

◆ Fault auto-diagnosis system.

\* Declared actual cycle duration times can extend when water supply temperature is lower than indicated.

CHARACTERISTICS		MODELS					
	ZHTA 504241	ZHTA60 504242	ZHTAI 504243	ZHTAID 504238	ZHTAIAU 504240		
Water supply							
temperature - °C	50	50	50	50	50		
hardness - °f	7-14	7-14	7-14	7-14	7-14		
Rinse Booster Pump	•	•	•	•	•		
Detergent dispenser				•			
Automatic lifting					•		
Rinse aid dispenser	•	•	•	•	•		
N° of cycles	4	4	4	4	4		
Duration cycles - sec.	54/90/150/inf	54/90/150/inf	54/90/150/inf	54/90/150/inf	54/90/150/inf		
Dishes capacity/h	1200	1200	1200	1200	1200		
Basket capacity/h	67	67	67	67	67		
Door/hood thickness	Single	Single	Double	Double	Double		
External dimensions - mm							
width	735	735	735	735	735		
depth	815	815	815	815	756		
height	1507	1507	1507	1507	1560		
Cell dimensions - mm	1001		1001				
width	590	590	590	590	590		
depth	560	560	560	560	560		
height	409	409	409	409	409		
Washing cycle	405	405	403	405	405		
temperature -°C	55-65	55-65	55-65	55-65	55-65		
tank capacity - It.	40	40	40	40	40		
power pump - kW	0.8	0.8	0.8	0.8	0.8		
electrical elements - kW	3	3	3	3	3		
Hot rinse cycle	5	5	5	5			
duration - sec.	12	12	12	12	12		
temperature during rinse - °C	84	84	84	84	84		
water consumption - It./cycle	3	3	3	3	3		
Boiler capacity - It.	12	12	12	12	12		
Boiler elements - kW	9	9	9	9	9		
Power - kW	5	5	5	5	5		
Rinse pump	0.35	0.35	0.35	0.35	0.35		
total power	9.9	9,9	9.9	9.9	9.9		
Noise level - dBA	<68	<68	<63	<63	<63		
Net weight - kg.	111.5	111.5	128	128	130		
Supply voltage	400 V, 3N, 50	400 V, 3N, 60	400 V, 3N, 50	400 V, 3N, 50	400 V, 3N, 50		
Convertible to	230 V / 1+N / 50	230 V / 1+N / 60	230 V / 1+N / 50	230 V / 1+N / 50	230 V / 1+N / 5		
	Hz; 230 V / 3 / 50 Hz	Hz; 230 V / 3 / 60 Hz	Hz; 230 V / 3 / 50 Hz	Hz; 230 V / 3 / 50 Hz	230 V / 14N / 3 Hz; 230 V / 3 / 50 Hz		
INCLUDED ACCESSORIES							
BASKET FOR 18 DINNER PLATES 240MM-YELLOW	1	1	1	1	1		
BASKET FOR 48 SMALL CUPS/24 CUPS-BLUE	1	1	1	1	1		
YELLOW CUTLERY CONTAINER	2	2	2	2	2		

HOOD TYPE DISHWASHER

Electronic board with digital display

incorporating fault diagnosis system, number of cycles counter and number of drain cycles counter.

 Double skinned insulated wall (except for codes 504142 and 504242) ensures a low noise level and a reduction in heat loss from the machine.

◆ An effective rinse system that uses only 3 litres of clean hot water per rack to ensure lower running costs (in energy, water and chemical consumption).

 Large deep drawn wash tank and internal wash area with round corners and no pipes to avoid dirt built-up.

 Easily removable washing and rinsing arms, filters and rack support.

♦ All the machines have smooth surfaces and a wash tank with rounded corners to facilitate cleaning.

 Safety devices prevent the hood from suddenly closing in case of spring breakage, thus avoiding operator injury.

 The fully automatic self-cleaning cycle OPTIONAL ACCESSORIES ACCESSORIES

20 L EXTERNAL MANUAL WATER SOFTENER

BASKET F.16 VERTIC.GLASSES (H70MM)-BLUE

BASKET FOR 12 SOUP BOWLS

**BASKET FOR 18 DINNER PLATES** 

BASKET FOR 48 SMALL CUPS/24

BASKET SEMI-PROFESSIONAL

DRAIN PUMP KIT FOR 50HZ

BASKET FOR 6 TRAYS 530X370MM-RED

BRASS INLET VALVE KIT FOR UC AND HT

COVER GRID FOR SMALL/LIGHT ITEMS IN RACK

EXT.REVERSE OSMOSIS FILT-ATMOSPH.

FILTER FOR TOTAL DEMINERALIZATION

HACCP PRINTER KIT FOR UC, HT AND POTW

INTEGRATED HACCP KIT FOR UC, HT

KIT TO MEASURE TOTAL/PART.WATER

RINSE AID LEVEL PROBE KIT FOR UC+HT DW

STAINLESS STEEL INLET HOSE KIT

YELLOW CUTLERY CONTAINER

KIT 4 PLASTIC BOXES FOR

CUTLERY-YELLOW KIT 8 PLASTIC BOXES FOR

CUTLERY-YELLOW KIT HACCP EKIS

DETERGENT LEVEL PROBE KIT FOR

BASKET FOR BULK CUTLERY-BROWN

240MM-GREEN

240MM-YELLOW

500X500X190MM

UC+HT DW DETERGENT PUMP KIT

BOILER

AND POTW

HARDNESS

DISHWASHERS

FILTER FOR PARTIAL

DEMINERALIZATION

CUPS-BLUE

304 AISI BACK PANEL FOR HT AUTO.TOP LEV.

304 AISI BACK PANEL FOR HT TOP LEVEL

avoids the risk of bacteria proliferation.

 The self-draining wash pump facilitates the evacuation of stagnant water after long periods of inactivity to ensure a higher level of hygiene.

 Load bearing frame height adjustable feet, hood, tank, washin and rinsing arms, iets and screws in 304 AISI stainless steel to ensure long term reliability.

◆ High efficiency air gap (class A) in water inlet circuit to avoid water being siphoned back into the network as a result of a sudden drop in main pressures.

♦ 304L stainless steel boiler with higher welding protection improves the resistance again corrosion with chlorinated water

PVC water supply hose with metal

connections resistant to high water pressure. The IPX5 water protection.

 Pre-arranged for on-site HACCP implementation and Energy Management

MODELS

ZHTAI

504243

860430

864299

867023

867000

867002

867007

866743

867009

867024

864000

867016

864004

864218

864199

864026

864017

864015

864002

864001

865574

780068

922166

864050

864005

864016

864242

device.

ZHTA60

504242

860430

864299

867023

867000

867002

867007

866743

867009

867024

864000

867016

864004

864218

864026

864017

864015

864002

864001

865574

780068

922166

864050

864005

864016

864242

ZHTA

504241

860430

864299

867023

867000

867002

867007

866743

867009

867024

864000

867016

864004

864218

864199

864026

864017

864015

864002

864001

865574

780068

922166

864050

864005

864016

864242

 The incorporated Soft Start feature offers additional protection to delicate items such

ZHTAID

504238

860430

864299

867023

867000

867002

867007

866743

867009

867024

864000

867016

864004

864199

864026

864017

864015

864002

864001

865574

780068

922166

864050

864005

864016

864242

ZHTAIAU

504240

860430

864308

867023

867000

867002

867007

866743

867009

867024

864000

867016

864004

864218

864199

864026

864017

864015

864002

864001

865574

780068

922166

864050

864005

864016

864242

as glassware and crockery and increases wash pump reliability.

 Three phase electrical connection. convertible on-site.

 Suitable to be connected to specific pre-wash tabling, service entry and exit tabling and roller conveyor tabling - included in ZANUSSI Professional Handling System range.

 The machine will start with the close of the hood and stop when the hood is opened

 More ergonomic operation in Automatic hood model (code 504240) with a button in the control panel to close the hood and the hood will automatically open when the cycle finishes.

 Open hood on the back side to prevent steam blasts to the operator.

- All machines are pre-arranged to accept external dispensers.
- 97% recyclable by weight.
- CFC free packaging.
- Low noise level.

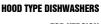
 Developed and produced in ISO 9001 and ISO 14001 certified factory.

In compliance with CE requirements.



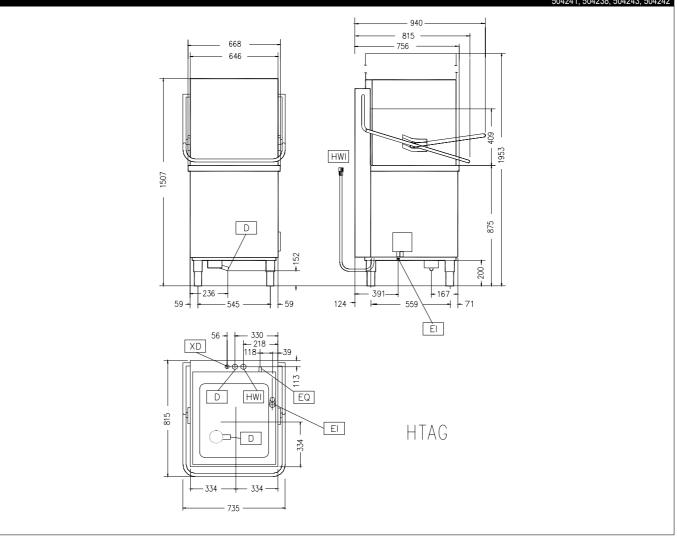


www.zanussiprofessional.com



### HOOD TYPE DISHWASHERS TOP VERSION

#### 504241, 504238, 504243, 504242



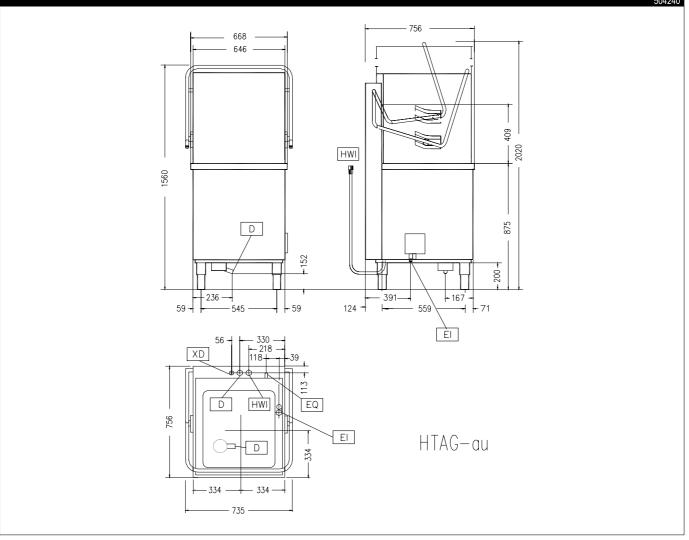
LEGEND				
	ZHTA 504241	ZHTA60 504242	ZHTAI 504243	ZHTAID 504238
D - Water drain	40mm	40mm	40mm	40mm
EI - Electrical connection	400 V, 3N, 50	400 V, 3N, 60	400 V, 3N, 50	400 V, 3N, 50
EQ - Equipotential screw	•	•	•	•
HWI - Hot water inlet	G 3/4"	G 3/4"	G 3/4"	G 3/4"
XR - Connection for detergent dispenser	•	•	•	•



EADB1

### HOOD TYPE DISHWASHERS TOP VERSION





LEGEND	
	ZHTAIAU 504240
D - Water drain	40mm
EI - Electrical connection	400 V, 3N, 50
EQ - Equipotential screw	•
HWI - Hot water inlet	G 3/4"
XR - Connection for detergent dispenser	•



EADB1